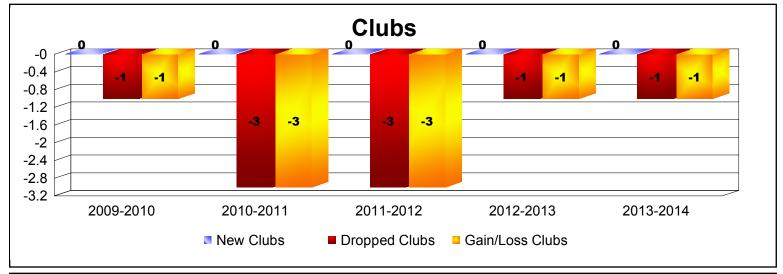
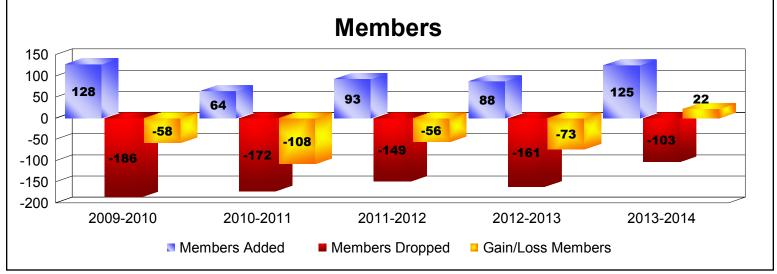
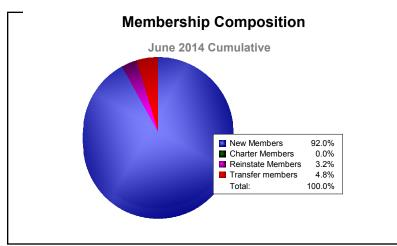
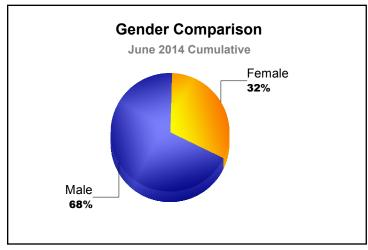
District 43 N As of June 2014 Cumulative

Year	New Clubs	Dropped Clubs	Gain/ Loss Clubs	New Members	Charter Members	Reinstate Members	Transfer Members	Total Member Added	Total Members Dropped	Gain/ Loss Members
2009-2010	0	-1	-1	111	0	11	6	128	-186	-58
2010-2011	0	-3	-3	58	0	4	2	64	-172	-108
2011-2012	0	-3	-3	79	0	13	1	93	-149	-56
2012-2013	0	-1	-1	79	2	4	3	88	-161	-73
2013-2014	0	-1	-1	115	0	4	6	125	-103	22
Average	0	-2	-2	88	0	7	4	100	-154	-55









MBR0065 Page 1 of 1 9/2/2014 12:32:28PM